Toyota Solara fuse box diagram. This Solara has 5 different fuse boxes: Instrument panel diagram cruise control system, charging system, traction control system, daytime running light system, power windows, service ???





Toyota Camry J-VIN Swapped 5 Speed Manual 3S-GTE 2.0L Turbo (in-progress) The fuse is located in Junction Block No. 1 (behind the change box, just inside the Driver's door). it contains the "on" light, and also, electrically separated from that, a timer and a transistor, to turn off the power to the heater after 15 minutes. If that



Toyota Solara First Generation mk1 (2003) - fuse box diagram. Auto Genius. (2003) ??? fuse box diagram. Posted on 25 August 2016 16 September 2018 by admin. Toyota Solara First Generation mk1 (2003) ??? fuse box diagram. Year of production: 2003. Engine compartment. Power window control system, power seat, electric moon roof: 46: AM1



Buy a new power window switch for your Toyota Solara and get free shipping with next day delivery or pick up your purchase in-store today. 2007 Toyota Solara Power Window Switch 2006 Toyota Solara Power Window Switch 2005 Toyota Solara Power Window Switch 2004 Toyota Solara Power Window Switch 2003 Toyota Solara Power Window Switch 2002

**SOLAR**°

Fuses and relay Toyota Solara First Generation mk1 - block diagrams and their locations. Cigarette lighter fuse. 2003 More about Toyota On this page: Engine compartment; cruise control system, charging system, traction control system, daytime running light system, power windows, service reminder indicators and warning buzzers: 24: WIPER

> Vehicle fuse box diagrams and fuse layout information for the Toyota Camry Solara. Toggle navigation. Home; VIN Decoder; Manufacturers; Service Bulletins; 2002 Toyota camry power window fuse. Toyota Camry (2004 - 2006) - fuse box diagram - Auto Genius 1999-2003 Toyota Solara SLE 3.0L V6 Coupe.









ry String-S224





Jumped from this power supply to each of the other contacts nothing happened. Solara Top & Window Problems Hi, I am sorry I do not have an answer to your problem and sorry for replying so late. I just acquired a 2007 Solara that is having similar issues that you described. So I have a 2007 Toyota Solora convertible, 1st time I had a

Passenger side window will not go up or down. 2003 Toyota solara - Answered by a verified Toyota Mechanic. My mom's 2003 Toyota solara rear windows will not come up. They went down automatically when we took down the top. I am looking to see if there is a fuse specific to the Toyota Solara power win

### Camry 3rd and 4th amp power window Latest ToyotaNatio dedicated to all Toy Camry, Tacoma, Hi more! Show Less .

Camry 3rd and 4th Gen "92-"01, Solara "99-"03. 30 amp power window fuse keeps blowing. Jump to Latest ToyotaNation Forum is a community dedicated to all Toyota models. Come discuss the Camry, Tacoma, Highlander, 4Runner, Rav4 and more! Show Less . ???





In the end, I did not end up buying a new window regulator assembly, but I think a "Dorman 741-356 Rear Driver Side Replacement Power Window Regulator with Motor for Toyota Camry" would work. They sell for about \$72 on Amazon .



The Power Windows / Locks should be controlled by a 30AMP Fuse (larger Square fuse) usually pink in color. Its behind the coin tray. You have to remove the Knee Bolster to access the fuse Edit: Here are a few pictures of where its located, and why you need to remove the knee bolster (The under dash surrounding held in by 10mm bolts)



Camry and Solara Forum. Camry & Solara Lounge Power Windows/Locks Fuse Location It looks like this is what the owners manual is referring to for the power window fuse. In the owners manual, these blocks correspond to 1) rear defogger 2) power windows, power locks, power moonroof 3) starting system (I think, not sure what this is



**SOLAR**<sup>°</sup>

toyota camry solara power window 2 door, driver side window won"t go down, only hear a click when - Toyota 2001 Camry Solara question 2003 cadilac deville driver window off track, motor seems to work but window will not go up. WHERE IS FUSE BOX ON. 1999 Toyota Camry Solara. How to start toyota camry without the key.

Some Toyotas have multiple interior fuse boxes including in the trunk - the video will show you where the interior fuse box of your 2001 Solara is located. Next you need to consult the 2001 Toyota Solara fuse box diagram to locate the blown fuse. If your Solara has many options like a sunroof, ???

Drivers side window is stuck in the up position. Was working fine that just wouldn"t go down one day. Absolutely nothing happens when pressing switch up or down (like motor is not even getting power). Window had been working totally fine before this issue (not running slow, not binding, etc). The 30A Fuse (#13) is good.







Toyota Solara fuse box diagram. This Solara has 5 different fuse boxes: Instrument panel diagram cruise control system, charging system, traction control system, daytime running light system, power windows, service reminder indicators and warning buzzers. View problems with the alternator fuse View problems with the headlight fuse

View problems with the headlight fuse View and Download Toyota 2000 Solara owner's manual online. 2000 Solara automobile pdf manu download. SOLARA\_U Power windows??? ???Power window precautions ???Side windows

manual online. 2000 Solara automobile pdf manual download. SOLARA\_U Power windows??? ???Power window precautions ???Side windows CAUTION To avoid serious personal injury, you must do the following. SOLARA\_U Fuse locations Spare fuses Type A Vehicles with daytime running light sys- Type B tem

Isn"t the blower a separate fuse vs the power windows? 1998 Toyota Corolla fuse box diagram -StartMyCar Solara "99-"03 Camry 5th and 6th Gen "02-"11, Solara "04-"08 Tacoma 2nd Generation (2005-2015) Corolla 10th Gen/2nd Gen Matrix (2009-2013) Camry & Solara Lounge.









Toyota Solara mk1 ??? fuse box ??? engine compartment Engine compartment (vehicles with daytime running light system and 1MZ- FE engine with automatic transmission for California) Power window control system, power seat, electric moon roof: 45: AM1: 40: No circuit: Fuses (type C) Fuse: Ampere rating [A] Circuit: 45: ALT: 100 "RDI

The passenger window and rear windows stopped working on this convertible. Driver's window still works so doesn"t seem to be the fuse (my understanding is that it is a single fuse for power windows). I have not been able to personally do additional diagnostics yet because my daughter has the car at college.

A lot of how-to window regulator/motor removal videos are demonstrated when the window is operable. It was tough to separate the window from the regulator while the window was in the full-upright position, and the motor was not retracting the window down. Luckily the 03 Solara coupe does not have a window frame on the door.

7/9









A few possibilities, either the window regulator has broken, or the bracket that holds the glass at the bottom has come loose from the glass. The bracket can pull off the glass, especially with power windows when you"re trying to lower the window and it is stuck from freezing or old glass runs that are trapping the window from moving.

Toyota Camry (2002 - 2003) - fuse box diagram. Everything about cars Skip to content. Search. Main page; About us driver's power window, electric moon roof: 62: DEF: 40: Rear window defogger: Fuses (type C) Fuse: Ampere rating [A] Solara; Supra; T100; Tacoma; Tarago; Tercel; Tundra;

#### Toyota Solara fuse box diagram - layouts and locations. Cigarette lighter fuse. Photo examples of location. Fuses Guru. All cars; About; Contacts; Power window control system, power seat, electric moon roof: 45: AM1: 40: No circuit: Fuses (type C) ???









DOT.report provides a detailed list of fuse box diagrams, relay information and fuse box location information for the 2003 Toyota Camry Solara Convertible. Click on an image to find detailed resources for that fuse box or watch any embedded videos for location information and diagrams for the fuse boxes of your vehicle.

#### DOT.report provides a diagrams, relay inform information for the 200 Convertible. Click on a resources for that fuse videos for location info

Toyota 4Runner (2003) ??? fuse box diagram. Year of production: 2003. Engine compartment. Toyota 4Runner 4th Generation ??? fuse box ??? engine compartment Shift lock control system, power windows, anti???lock brake system, traction control system (two???wheel drive models), active traction control system (four???wheel drive models

#### Solara? The most common reasons for the air conditioning fuse blowing are: Short circuit: a short circuit in the wiring or components of the air conditioning system (such as the compressor, condenser fan, or cabin fan) can cause an excessive current flow that blows the fuse. Check for damaged or frayed wires that may be in ???

Why does the air conditioning fuse blow in the



