#### How do I troubleshoot a malfunctioning backup camera?

The first step to take when troubleshooting a malfunctioning backup camera is checking if the power cable is properly connected. If the power cable is loose or disconnected, the camera may not receive enough power to function correctly, resulting in poor image quality or no picture at all.

Why is my backup camera not working?

If you have a wired backup camera, wiringis more likely the problem. Again, checking your fuses to ensure everything is connected (and not blown) and going and tracing the wiring and cables from the camera to the display will reveal the problem to you.

Why is my backup camera black and white?

If your backup camera display is flashing or giving you black and white static, it's likely the case that you have a fraying wire or a faulty connection. Make sure all of the cables and connections in your backup camera system are fully connected and repair any damage.

What are the problems with a wireless backup camera system?

When it comes to wireless backup camera systems, the majority of the problems can be categorized under 3 major groups, they are: 1. No Display Issues (Backup camera system is not working, no display on monitor.) 2. Image Quality Issues (Backup camera system is working, but image quality is bad.) 3. Miscellaneous Issues (Other problems.)

How do I know if my backup camera is bad?

Check if the camera lens is dirty: A dirty lens can cause blurry images, making it hard to see what's behind the car. Clean it with a soft cloth. Check if the camera wires are loose: Due to rough terrain or other reasons, the wires connecting the backup camera may become disconnected or damaged.

Why does my backup camera keep switching on?

Most modern backup camera systems are designed to switch on only when the reverse gear has been engaged. If your monitor is constantly on, then you have not connected the system properly. There are usually 2 cables for power (+and -), then there is a reverse detection wire.

I"ve got a 2011 Kia Soul with a stock backup cam that displays the video on the rear view mirror. HOWEVER, it is not displaying any video on the mirror any longer. The green light on the mirror flashes when I put it into reverse but no picture appears. I"ve checked that the camera is receiving power and its getting about 6 volts.





If your backup camera has stopped working, don"t panic ??? you"re not alone! There are several reasons why a backup camera might malfunction, from a faulty connection to problems with the camera itself. resulting in poor image quality or no picture at all. Inspect the power connection behind the display head unit to ensure there's



Method 2? 1/4 ?Power off the camera and power on it again. 4) Video will be displayed after pairing complete. Special Notice. If no picture displayed after pairing, please retry pairing steps and power-on again the camera. The pairing must be completed within 20 seconds, otherwise, you need to re-power the camera for pairing.



**SOLAR**<sup>°</sup>

a). faulty camera - online research shows that your camera problem is quite common and most of the time it is the camera unit itself. (most likely problem)b). faulty or loose wiring connection to the camera from the radio head unit. (therefore no power supplied to the camera or no video signal link from the camera to the radio head unit.


Supplied to the camera or no video signal link from the camera to the radio head unit.

with the settings on the camera display. A BMW backup camera recall has occurred, in which many of the customers complained that the backup camera is too dark. While the ???



Hello everyone! I have not had to post much because my Journey has treated me better than most. Today, however, was the first glitch. When I shifted into reverse the screen for my rear camera just went black. All I can see is the phrase "check entire surroundings" but there is no picture. I got o







I just bought a 2010 Sport/Touring Coupe and I noticed there is no backup camera. It has navigation, but no camera. the factory camera (or any 3rd party cam really)and 4 wires to run from the camera to the NAV unit. 2 wires will be for power to the camera, 2 will be for the video feed. 1 power wire will go to the reverse signal wire (either



Here's the best way to find out if your RV has a backup camera or a pre-wired backup camera mount. Plus information on how to turn the RV backup camera on. In the picture above I have pointed out where the backup camera is normally located on an RV. Sometimes you will need to turn on the running lights to your RV to power the backup

My camera light comes on but no image is visible I bought a new Dell Inspiron and am having trouble with my camera. On calls or using the app. the camera light comes on but I just get a black box where there should be the image.








My Voyager rear camera had issues with horizontal lines and skewing. I contacted Voyager and no love. So, I removed the rear camera and cut the wiring on the camera end of the plug. I soldered in a Swann security camera to see what would happen. Since the Voyager works both PAL and NTSC video platforms I figured it couldn"t hurt. The image was

The Furrion Vision S Wireless RV Backup Camera Systems; part # FOS43TASF for 4.3" screen or part # FOS05TASF for 5" screen, are going to be powered by either the running or backup light circuit. If you don"t have the running or backup lights activated, then this would indicate why you don"t have power to the camera.

Back-up cameras are ideal for RVers. They can be used for checking the traffic directly behind you while you drive or they can help you back into a campsite. Some back-up cameras come in color, while others are only black and white. Many cameras do not have sound, either. These cameras are generally trouble-free, but







INTEGRATED DESIGN

There's no question that the benefits of a backup camera are wonderful to have. But it's important that you don"t let yourself become too reliant on using just the camera. If you"re ever faced with Dodge Ram backup camera problems, you may find that you can"t safely park without its guidance.

Hi there, I installed an RCD330 radio along with a backup camera. The radio seems to be working properly, however when I put the car in reverse the screen shows the backup camera, however the picture is only black. I would guess that there is something wrong with my visual connection, however, I am not sure.

### If the blue light on the camera of your Furrion Vision S Wireless RV Backup Camera System w/ Night Vision - Rear Mount - 4.3" Screen # FOS43TASF isn"t coming on then you aren"t receiving enough power or it has some kind of internal malfunction. I recommend first checking the power at the camera with a multimeter like the # PT89ZR to see how much voltage it's actually getting.









Try wiping the camera's lens with a soft cloth and making sure it is clean. If there is still a suboptimal image, you may want to have the camera looked at by a professional. No Signal on Backup Camera. Sometimes, a backup camera appears to be trying to work but then shows a screen that says "no signal."

Troubleshooting Peak Wireless Backup Camera Monitor LED Blinks but No Picture on Monitor -When installing the above camera on a 2009 Chevrolet 2500, the blue light on the monitor blinks continuiously and I have no picture on the monitor? What have we done and you do not have a picture, it means that the monitor has power but it is not

# times to power on/off and didn"t say "fixed" for long. Symptoms: Occasionally get 1) it working

I have a 2011 Outback with backup camera, purchased in USA, but now living in Canada.

Backup camera not working and local deal couldn"t troubleshoot a solution in the time they had my car. But power on / off not my problem -- tried numerous















Here's the description of above link. Description Features 10 pin backup camera rca video cable Fit for universal android car stereo with 8 pin cam-in socket With wifi and bluetooth antenna for head unit Easy connection, plug and play Durable and flexible reverse camera rac adapter

Before you go through the trouble and expense of buying a test monitor or a spare CCTV cable, we recommend that you check to make sure that you do not have a power supply problem. The no picture is mostly caused by a power issue, the camera is not even turning on. Many CCTV systems include individual DC power transformers for each camera (like

## So far the only things I"ve checked was to make sure the reverse lights were still working & have power, all brake lights function also & after that I went into the "self diagnostic" screen inside the car to access the camera settings & camera has a black screen there also. previous car did the same because the ground in the trunk came









DISTRIBUTED PV GENERATION + ES That way the backup camera will only power on when you"re in reverse, or when the lights are on and the battery won"t be slowly drained. Camera stops sending picture after 5 seconds. I have used the car with headlights snd a 12 volt battery. Same result. Reply. Jenni. June 25, 2023 at 4:31 pm . Hi Sue, Sounds like it might be an issue



How are you accessing the camera to operate? If wirelessly like using one control you might have a pairing issue. We have the one control app and many times it up pairs or loses signal (blue tooth) and will act like a power loss situation.we never had a backup camera before purchasing our gray wolf 26djse and took us nearly a week to iron out the issues.



Once you have power, press the menu button and then click on the pairing option. Next, look at the bottom of the camera for a small button. Press it and your pairing process will start. It will end in about a few seconds. Furrion RV Backup Camera no Signal. This is not a major problem as some of the sources are very easy to fix. The first

