Why is my Cricut power button red?

The Cricut's power button light is solid red. If the power button is solid red and no other button is lit, this indicates a power issue. Try plugging the Cricut into another outlet or power strip. If changing the plug-in location does not turn off the solid red light, the power cord itself may be the problem.

What does a red power button mean on a Cricut Joy?

The red power button on your Cricut machine is an important indicator light that provides valuable information about the machine's status. On the Cricut Joy, a solid red light can indicate a connectivity issue, a firmware update requirement, an error, or a low battery.

How to fix a red power button on a Cricut machine?

In this article, we will discuss how to fix the red power button on your Cricut machine. The first step in troubleshooting your Cricut machine is to check if the red power button is connected properly. If it has come loose or become disconnected, simply reconnect itand see if that solves the issue.

Why does my Cricut have a red light?

If the power button is solid red and no other button is lit, this indicates a power issue. Try plugging the Cricut into another outlet or power strip. If changing the plug-in location does not turn off the solid red light, the power cord itself may be the problem. Check the power cord for damage, and purchase a replacement cord if necessary.

How do I know if my Cricut is ready to use?

As with the Explore Air models, the red lighton the Cricut Maker indicates that the machine is powered and ready for use. The Cricut Joy has a single multicolor LED indicator light on the power button, which conveys various status messages.

Why is my Cricut & Cricut explore power button light green?


Cricut Maker & Cricut Explore power button light is never green. This usually means you're using an older model Cricut(a model that is not compatible with Design Space). This indicates you have a Cricut Explore or Cricut Maker machine that is communicating with Design Space via Bluetooth. The blue light does not signify an error.





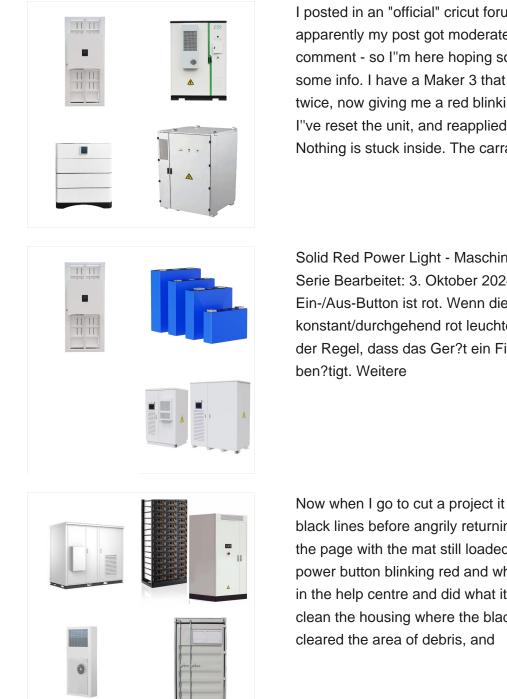
This can also happen if you press and hold the power button for > 5 seconds. Press and release power button to power machine off. Then, press again (do not hold) to power machine on. Note: Connect mode is only necessary for machine activation or firmware updates. My power button turned solid red, a sequence of LEDs flashed, and my machine shut off.

I"ve been looking at a Cricut explore air 2. It basically a plotter, but with a cutting tool instead of a pen. Power light is solid red. No response to any button that I can find. The USB connection does not register on a PC. The bluetooth signal ???



The Power button light is red. During the update, the power button turns red (or purple, if connected via Bluetooth). This indicates the update is in progress. If the update is interrupted or unsuccessful, the power button will stay red and prevent you from turning your machine off. Restart the update.





I posted in an "official" cricut forum on FB and apparently my post got moderated, so no one can comment - so I"m here hoping someone can give some info. I have a Maker 3 that I have literally used twice, now giving me a red blinking power button. I"ve reset the unit, and reapplied the firmware. Nothing is stuck inside. The carrage moves freely.

Solid Red Power Light - Maschinen der Cricut Joy Serie Bearbeitet: 3. Oktober 2024. Der Ein-/Aus-Button ist rot. Wenn die Ein-/Aus-Taste konstant/durchgehend rot leuchtet, bedeutet dies in der Regel, dass das Ger?t ein Firmware-Update

Now when I go to cut a project it begins to sense the black lines before angrily returning to the middle of the page with the mat still loaded, followed by the power button blinking red and white. I tried looking in the help centre and did what it said, which was clean the housing where the blade is from debris,






- Disconnect the power cord from the back of the Cricut machine. - With the machine powered off, first, hold down the **Load Mat** button, then while holding that down, plug the power cord back in, until the power light turns red. - The above process will put the machine in Firmware mode.

My machine stopped working out of nowhere; last friday I went to use it, to finish up a christmas project, and it wouldn"t turn on, and the power button was red. I immediately contacted Cricut via chat, and after a test (where they try to assess if it's a firmware issue) I was told that my machine just wouldn"t work anymore, due to a "power issue".



Conclusion. If your Cricut Explore Air is giving you a solid red light, there are a few things you can do to try and fix the issue. First, check that the power cord is plugged in securely and that the machine is turned on.





So I think it's a problem with Windows 10 and cricut, cause I also have some issues with other devices on my pc (printers). The next step I wanted to try was connecting to design space from my phone (you can connect your cricut to your phone via Bluetooth), but it works now. So try to connect your cricut to another device before losing hope.

My power button is flashing orange. Top. Help Center; Cricut Mug Press??? My power button turned solid red, a sequence of LEDs flashed, and my machine shut off. Ink transfer to Cricut EasyPress or Cricut EasyPress Mat. Why it happens:



Most Cricut Explore Air 2 machines come with a light on the side that can have different meanings depending on its color. A solid red light indicates an error has occurred and needs to be corrected. Fortunately, there are several steps you can take to help fix the solid red light on your Cricut Explore Air 2. 1. Restart your machine





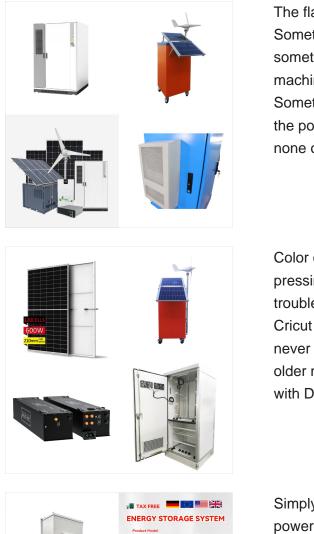
Flashing red power button Explore Air 2 . Hey everyone, I have had this issue all week and its driving me crazy. during a cut or drawing I get the red flashing light. A note: the cricut isn''t used all that often, we have had it for 2 years-ish and only used a handful of times. Some easy things I tried: Replacing the blade and pen. Using a

If the power button light is flashing or blinking red when you first power the machine on, contact Member Care for assistance. When updating firmware. If the power button light is flashing or blinking red when you are attempting to update your machine's firmware, contact Member Care for assistance. When loading a mat or Smart Materials



If the power button is solid red and no other button is lit, this indicates a power issue. Try plugging the Cricut into another outlet or power strip. If changing the plug-in location does not turn off the solid red light, the power cord itself may be the problem. Check the power cord for damage, and purchase a replacement cord if necessary.





.....

The flashing red button means something's wrong. Sometimes it's a bit of material jammed somewhere, sometimes it's an incorrectly seated tool or the machine may be closed when it should be open. Sometimes it's not getting the correct power from the power cord. Sometimes it's something else. If none of the things I listed, call Cricut support.


Color of power button light: Action: No light: After pressing the power button, if it does not light up troubleshoot using the steps from this article. Green: Cricut Maker & Cricut Explore power button light is never green. This usually means you''re using an older model Cricut (a model that is not compatible with Design Space). Solid or steady red

Simply turn the machine off and unplug it from power for at least 10 seconds before plugging it back in and turning it back on again. If this does not work, try restarting your computer as well. Another potential cause of a solid red light on your Cricut Explore Air 2 could be dirty cutting mats or material stuck in the blades.









Hello, all. My wife is having a problem with her Cricut. When attempting to start a cut the machine will freeze at 1% without cutting and turn off. The power button turns red. We"ve updated firmware and the computer system software but that does not fix it. Any suggestions? Thanks in advance!

Why is my Cricut Explore's power button red? This indicates that there is a power issue if the power button is steady/solid red with no other buttons lit. Another outlet or power strip is a good idea. It may not have enough power to fully run the machine at times, but it ???



When you first turn on your Cricut Explore Air 2, you"II notice that the power button will blink red several times before turning solid. This is an indication that your machine is warming up and getting ready for use. The bright red color of the power button on your Cricut Explore Air 2 serves as an easily identifiable location for you to