#### How do I fix a flashing light on my NES?

The best way to permanently fix your flashing light is to replace your 72-pin connector or the game screw tools with a new one. If you do this, your NES will start working fine. One more thing you can try is replacing the game slot and cart bed on the front-loading NES. 1. The NES repair kit:

Why is my NES power light flashing red?

Once you have purchased a new plastic controller harness,follow our guide on Installing Nintendo Entertainment System Controller Outlet. Your NES has a flashing red light next to the power button. If your power light is flashing red,there is a problem with the 72-PIN connector. This problem may be caused by dust.

Why is my NES console light blinking?

The light on your NES console will be blinking if there is a problem with the 72-pin game connector. This can be caused by dirt or dust and is also called "NES Blink Syndrome". The good news is that this can be fixed! Below I will go over all the ways to fix the light blinking on your NES console.

Why is my NES screen flashing?

Dirty NES games will cause your NES to show a solid colored screen. A bad NES connectortypically results in a flashing screen. It is best to repair your system and clean your games to ensure you get everything working correctly. Be sure to ground yourself every so often to avoid static build-up and shocking the system.

How do I Fix my Nintendo Entertainment System 72 pin connector?

To fix this problem, go to our repair guide on Installing Nintendo Entertainment System 72-PIN Connector. To clean the 72-PIN connector, use sand paper to lightly scrub the pins. Then, use thin sand paper to clean the pins that are attached to the motherboard. If your game console is still flashing a red light, refer to Dusty Game Cartridge.

#### Why is my power light flashing red?

If your power light is flashing red, there is a problem with the 72-PIN connector. This problem may be caused by dust. A dusty connection leads to the game not being able to register. If the 72-PIN connector is clean, yet



still not working properly, it can be faulty which will require you to purchase a new one.



Here's the original Nintendo Entertainment System. With just a few simple repairs, you can make your NES perform like brand-new again. accompanied by the system's power light flashing on-and-off as it continuously resets itself? Have your NES games suffered weird graphical glitches, sudden game-crashing resets and picture freezing lock




When the power light flashes, it is because the system does not register a game inside the cartridge slot. The one major flaw with the original NES was the repeated pressing down of cartridges over time caused the pins inside (commonly called the 72 pin connector) to bend in such a way that a connection to the cartridge became more and more



Nintendo Entertainment System Original Console TURNS ON Flashing Red Light. Being sold for part and repair when powered on the red light keeps flashing comes with oem power cable, tv cable, 2 controllers and a zapper. All accessories and wires are OEM Nintendo.





I was given 5 non-working Nintendo Entertainment Systems today at the flea market by a vendor. 3 of them just needed their 72-pin connectors cleaned, but 2 of them won"t even flash a red light when I push their power button. The problem is definitely not the power adapter as I used the same one for all 5 of them. When I press the power button the tv acts ???

Nintendo Entertainment System. A game console released in North America by the Nintendo Company in 1985, called the Nintendo Entertainment System, model NES-001. I have confirmed the game is working my cables are good and the power/rf module is working by swapping it with one from a working NES although the vout is only 7.3v it was 8.7 in



The Nintendo Entertainment System (NES-001) is an 8-bit game console released by Nintendo in 1985 and discontinued in 1995. The Nintendo Entertainment System was the best-selling console of its time and developed the business model of software licensing for third-party developers, which prohibited companies from selling games unless they were licensed by Nintendo.



It was the first console released in the 16-bit era, albeit still utilizing a 8-bit CPU. Originally intended to "beat" the Nintendo Entertainment System (NES), it ended up competing against the likes of the Sega Genesis and Super Nintendo.

**SOLAR**°

If these don"t work, you can try these steps: The blinking red light in a Nintendo Entertainment System (NES) usually indicates that there is a problem with the system. Here are some steps



Most Common Causes. There are a couple of things that can cause this problem to happen with the NES system. These are the most common: Bad game cartridges: Sometimes the game cartridge itself is the issue. This can ???

# **SOLAR**°




BATTERY ENERGY STORAGE A subreddit dedicated to the Nintendo Entertainment System and Famicom. It was the number one video game console in the world from the mid 1980s to early 1990s. I opened mine up due to a blinking power light and the Q-Tips came away blacker than from any game I"ve cleaned, and it helped quite a bit.

The flashing red light means that your console failed to authenticate that you"ve inserted a cartridge that's authorized by Nintendo. This functionality was implemented to prevent third party vendors from creating unauthorized games. Unfortunately, the authentication check often fails even when inserting a legitimate game.



Most Common Causes. There are a couple of things that can cause this problem to happen with the NES system. These are the most common: Bad game cartridges: Sometimes the game cartridge itself is the issue. This can happen when the game cartridge has damaged and/or dirty pins on the inside, which makes it so that the game can't connect properly to the console.



If you"re getting a blank screen or the NES power light is blinking, try these steps: A Brief History of the Nintendo Entertainment System. The Nintendo Entertainment System (NES) was released in 1983 in Japan and 1985 in North America. It was an instant hit, revitalizing the video game industry after the 1983 crash and going on to sell


**SC)LAR**°



ABOUT INSTALLATION Follow LeLightGo step-by-step instruction to light up your Nintendo Entertainment System, something amazing will happen at night. All ou. Buy 1 Get 1 30% Off Use Code "BOGO30" Bring your LEGO models to life with LeLightGo PLEASE NOTE: THIS SET IS A LED LIGHTING KIT ONLY.



Initial Inspection. The first thing you should do before taking the console apart is to inspect the inside with a flashlight to see what's going on in there. All you need to do is open up the front hatch and shine the flashlight in ???



Nintendo NES Toaster. A very common problem for the original style "toaster" NES is when you put in a game and turn on the NES that you only get a blinking red power light and the system won"t play the game???This symptom can be caused by multiple factors so lets first understand what's really going on here.

**SOLAR**<sup>°</sup>

Nintendo Entertainment System. A game console released in North America by the Nintendo Company in 1985, called the Nintendo Entertainment System, model NES-001. I have confirmed the game is working my cables are good and the power/rf module is working by ???



The blinking power light on your Nintendo Entertainment System (NES) is generally an indication that the console is having difficulty running or loading a game or application. This is most likely due to a combination of dust, dirt, or debris in the power port, cartridge slot, or internal components. The Nintendo Entertainment System (NES






On the Nintendo Classic Mini: Super Nintendo Entertainment System console, slide the POWER Switch OFF. Unplug the AC adapter from the wall outlet, or the USB cable from the USB port, and unplug

It has power, but the red light just flashes red. What does this mean? - Nintendo Entertainment System A game console released in North America by the Nintendo Company in 1985, called the Nintendo Entertainment System, model NES-001. 56 Questions View all . Nightcore Games @ A flashing red light means that the system believes there is



Anytime you see the 1 Hz red blinking power light, what you are actually seeing is the 10NES chip forcing a console reboot every 1 second. This usually happens because the game is not making adequate contact with the 72-pin socket, and the key chip cannot appropriately communicate with the lock chip. (Nintendo Entertainment System) is



The Nintendo Entertainment System??? controllers can be paired and used wirelessly with Nintendo Switch Lite. A Nintendo Switch console is required to charge the controllers. Note. It takes approximately 3.5 hours to fully charge the NES Controllers. When fully charged, the battery duration for the NES Controllers can last approximately 20 hours.

**SOLAR**<sup>°</sup>

The information in this article can help you when the Power switch is ON, but the Power LED is unlit on the NES Classic Edition. Note: How to Set Up the Nintendo Entertainment System: NES Classic Edition. How to Save Game Progress [Super NES Classic Edition] Top articles.



In the same way that you took off the old 72 Pin NES Connector, slide the new NES Connector 72 pin Nintendo Repair Part onto the now clean AND DRY Nintendo motherboard contacts. Again, the 72 Pin NES Connector will be a tight fit, so make sure to push it on all the way or it won"t make proper contact.



Note. You may find the information on these related situations helpful: The Power switch is in the ON position but the Power LED is unlit.; The screen goes dark after several minutes of game play.; What to do. Power down the TV or monitor, and power down the system by ensuring that the Power Button is in the OFF position.

**SOLAR**°

The information in this article can help you when both screens are blank and the power light is flashing slowly. What to do. The system is in sleep mode. This should only happen when the lid is fully closed. then it's time to replace your system. Nintendo now offers refurbished and remanufactured systems at prices a lot lower than new products.

#### (C) 2025 Solar Energy Resources